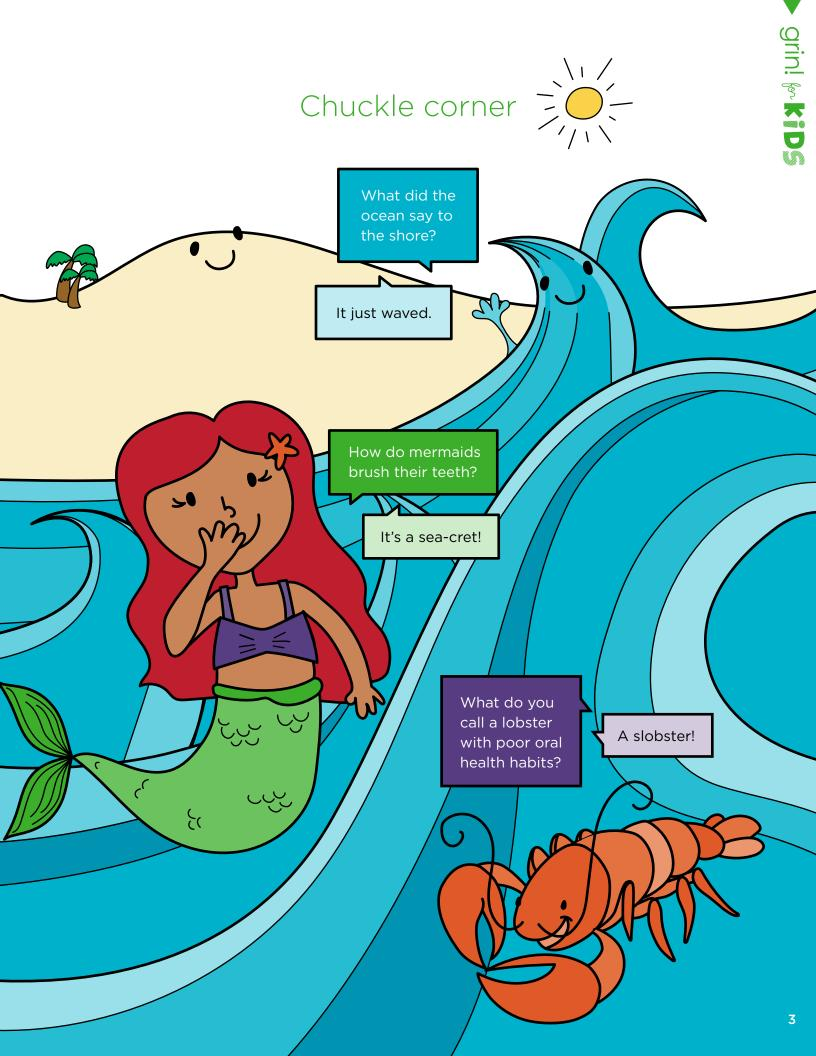



ARTICLES	6	Underwater friends from around the world					
	10	Smile by the water					
	14	Stay healthy while you play					
	19	Exploring the deep, deep ocean					
	20	Give your teeth the royal treatment					
	22	What's that smell? Give your pet a clean home.					
ACTIVITIES	4	Ocean facts and ocean fakes					
	8	Get fishy with it: ocean yoga poses					
	16	Be a-maze-d by jellyfish					
	21	Kick back and care for your smile					
ARTS & CRAFTS	5	Track your lost teeth					
	9	Craft corner: sharks here, there, and everywhere					
	11	Recipe: veggie-and-cheese palm tree					
	12	A city under the sea					
	15	Experiment: Does it float or sink?					
	17	Spot that sea creature					

© Copyright 2023 Delta Dental Plans Association. All Rights Reserved. "Delta Dental" refers to the national network of 39 independent Delta Dental companies that provide dental insurance.



Ocean facts and ocean fakes

Ocean animals are very different from most land animals. There are so many unique creatures! Read the questions below and answer with true or false. When you are done, check the answers at the bottom of the page.



ANSWERS



FALSE

Some sharks have help cleaning their teeth from small fish called remora. These fish will swim into the shark's mouth and eat any food that is stuck between their teeth.



TRUE

Dolphins are warm-blooded mammals and breathe air, just like you.



TRUE

Not all whales have teeth, but those that do have big ones. Whale teeth can be 4 to 8 inches long!

4 FALSE

The "jelly" in the name "jellyfish" is because they are soft and boneless, not because they are good on toast.



TRUE

Swimming pushes water through the shark's lungs. Without swimming, many sharks can't breathe.

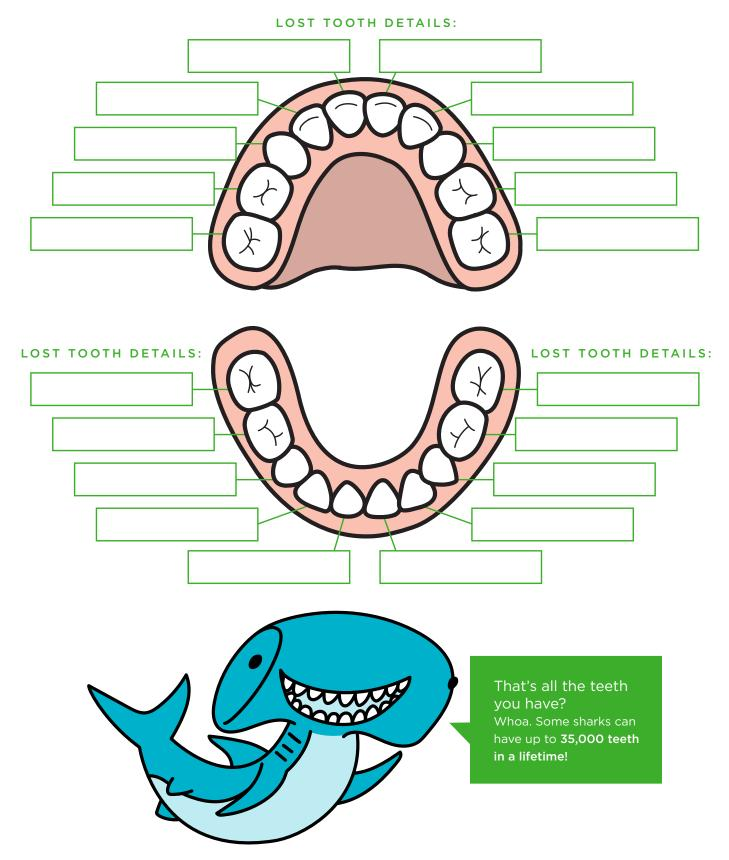
FALSE



Scientists have found that fish can remember things. Just like you should remember to brush and floss each day!

Track your lost teeth

When you lose a tooth, color it on your Tooth Tracker. Write down details like your age and where you lost the tooth.



Underwater friends from around the world

You know why Finn loves to explore? Say hi to the super cool friends he met while he was exploring! The animals that live in and around rivers and lakes can be very different from Finn's neighbors in the ocean.

> Check out my super cool friends from all over the globe!


Hi! I'm Joe and I'm a beaver. Some animals live in *and* out of the water. Beavers like me use our big teeth to chew down small trees. Then, we use the trees to build homes on the river!

Hola, I'm Buzz and I'm an electric eel. Electric eels live in rivers in South America. They are 6 to 8 feet long and have special organs that create electric charges. I use mine

to shock other fish! The charges can create up to 800 volts of electricity. That's enough to fry my electric toothbrush.

Buenos días, l'm Mia and l'm a red-bellied piranha.

I have razor sharp teeth and very strong jaws. I also travel and hunt with up to 100 other piranhas. I guess that means I will always have a friend with me at my regular dentist appointments.



iHola! I'm Paulo the pacu.

I'm sort of like a piranha. Only my teeth look just like human teeth! Do you think I brush all the way to the back, too? If you ever explore South America, you can find me and ask.

Hello, my name is Walter and I'm a walrus.

Walruses are famous for their white whiskers and long tusks. My tusks are 3 feet long! I use them for a lot of things, like poking holes in the ice or pulling myself out of the water. But your teeth are not tools. They are only for eating and should not be used to open a package or hold a toy when your hands are full.

Hi! I'm Rose and this is Jack, we are arctic penguins.

Penguins are very fast underwater. We can swim up to 15 miles per hour. Most penguins find one other penguin and pair up for life, like a married couple. That means we can always remind each other to brush for two full minutes. How romantic!

Konnichiwa, I'm Hikaru and I'm a koi fish.

I live in fresh water in East Asia and I'm getting ready for a nice, long life. That's because some koi fish can live to be over 200 years old! Fun fact: We can also get a sunburn, so we prefer to swim in the shade.


Hey, mate! I'm Oliver and I'm a weedy sea dragon.

I live around the southern and eastern coasts of Australia, but you might not see me. I'm a master at hide and seek! In fact, I got my name because I'm great at hiding in seaweed, just like how germs try to hide in your mouth.

Get fishy with it: ocean yoga poses


Finn loves yoga. It's a fun way to get moving and he gets to act like his favorite ocean friends! If you do yoga often, it will help you relax and may even help prevent mouth problems.

Let's have some fun, stretch our muscles, and get moving with these fun yoga poses. Follow the instructions below (with the help of a grown-up) to look like your favorite underwater animal.



Shark pose


Finn's favorite! Start on your knees looking face down. Then, stretch your arms behind your back and bring them together to make a fin.



Whale pose

Lay on your stomach and bring your legs up by your back with your arms. When you are ready, arch your neck back to look like a mighty whale.

:



Dolphin pose

Put your hands on the ground with your arms straight up above your head. Spread your fingers wide for balance. Keeping your feet on the ground, straighten your back and legs to make an upside-down V.



Pufferfish pose

Sit cross-legged with your back straight. Place your hands on your belly. Breathe in deep to exercise your lungs and blow up like a pufferfish!



Crab pose

Place your feet and hands on the ground, with your stomach facing up, then push yourself off the ground. You can crab walk around the room for a little more exercise!



Surfer pose

Surf's up, dude! Humans are animals that like the ocean, too. Hold your arms straight out and take turns leaning from side to side to stretch your legs. CRAFT CORNER


Sharks here, there, and everywhere

HERE'S WHAT YOU NEED

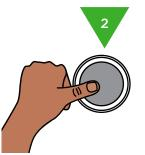
You can't keep real sharks in your house. They are too big and they might eat you! But shark art is very safe.

- A grown-up to help
- Light blue construction paper
- Light gray or white finger paint
- Red, black, and gray markers to draw the sharks
- Optional: other colored markers to draw ocean life like fish, eels, and coral reefs

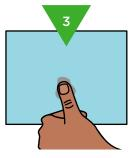




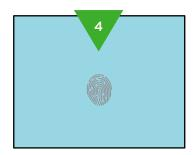
With a grown-up's help, gather the items you need.



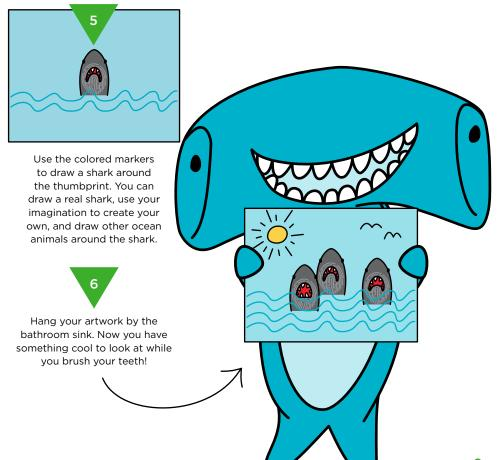
Gently dip the tip of your thumb (where your thumbprint is) in the finger paint.



Press your thumb with the paint onto the construction paper.



Repeat steps 2 and 3 to add as many thumbprints as you want. Each one will become a shark. Before moving to the next step, wait for your thumbprints to dry.



A great day by the water can leave you smiling for days. But only if you stay safe. Here's how you can guard your grin when you visit the pool or beach.



Wear sunscreen

You can't sunburn your teeth because teeth don't have skin. But your lips can get a sunburn! Use lip balm with at least SPF 30 to protect them.

Stay hydrated

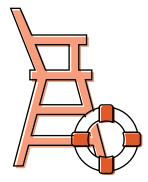
Drink water instead of sugary juices and soda. Water has a lot of benefits, including avoiding bad breath and keeping your mouth clean.

.....

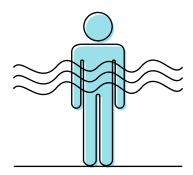
Be your own safety expert

Choose healthy snacks

Get vitamins from fresh fruits and vegetables like apples, berries, carrots, and celery.




Know where the lifeguards are. Just in case you need any help.



Don't go too deep. If you are swimming in a lake or the ocean, stay where it is easy to stand up.



Walk, don't run. Running on wet concrete or slippery ground could cause you to trip, fall, and hurt your teeth or mouth.




Sharks are made for the water, but you were made for land. Be careful and stay safe when you swim!

Veggie-and-cheese palm tree

RECIPE

There's nothing like a fresh, healthy snack on a crisp, clear day. Yum, yum! If you're going to be by the water, pack a green bell pepper, carrots, and string cheese in a cooler. (A grown-up will need to cut up the green bell pepper.)



0 A city under the sea Coral reefs are amazing! Around 4,000 types of fish and hundreds of other ocean species use coral reefs for food and shelter. They create a healthy home in the ocean, just like brushing and flossing make a healthy home for your teeth and gums. Add a little color and bring this reef to life. While you're coloring, search for these ocean creatures: + CRAFTS Finn Whale Stingray Lobster -Seahorse Jellyfish Squid Mermaid Starfish Dolphin Shrimp Pufferfish Fish Turtle Crab 02 C Ζ 7 \cap 12



Stay healthy while you play

Hammerhead sharks like Finn aren't always careful with their teeth. Sometimes they use their hammer-like heads to trap or bonk things, and this can hurt their mouth. But Finn also knows that humans are not the same as sharks. That's why you need to protect your smile!

Show Finn the right way to play safe

Finn doesn't have to worry about his teeth like you do. Hammerhead sharks have about 17 rows of teeth and they regrow any teeth that they lose. That is a whole lot of teeth!

Once you grow your adult teeth, you will not grow any more. So, you need to protect all the teeth you have! Here is how to be more careful than Finn when you play sports and activities.



Wear a mouth guard. This helps you avoid loose and broken teeth. You will also be less likely to bite your lips, cheeks, and tongue.



Bring a helmet if you need one.

You will not need this to swim, but it is important when you bike, skateboard, or rollerblade.



Choose water over sugary drinks.

Drinking water after being active will keep you hydrated and help you avoid headaches. Sodas and juices with a lot of sugar do not help the same way.

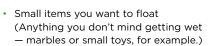
Does it float or sink?

Finn is a fantastic swimmer. And the salt water in the ocean helps him move with ease! This is because adding salt to water makes it denser (or heavier). By making the water heavier, some items may float.

This experiment helps you see how adding salt to water can make things float. Make sure a grown-up helps you! You can also try the experiment by mixing other things with water, like sugar or flour.


HERE'S WHAT YOU NEED

- A grown-up to help
- Drinking glasses or cereal bowls
- Tap water
- Salt



• Optional: Anything else you want to mix with water. This could be baking soda, cornstarch, milk

powder, or even tomato soup.




Fill the glasses or bowls with tap water.


HERE'S HOW TO DO THE EXPERIMENT



In one glass, add two tablespoons of salt. (If you have a very large drinking glass, you may need to add more salt).




Add the small items to each glass to see if they sink or float!



Write down your results. Try again with new mixes and toys.



Optional: See if items sink or float in other mixes. Do this by mixing other ingredients with water, each in their own glass. (Sugar and water or baking soda and water, for example.) Did you know? Gargling salt water is a safe way to help a sore throat.



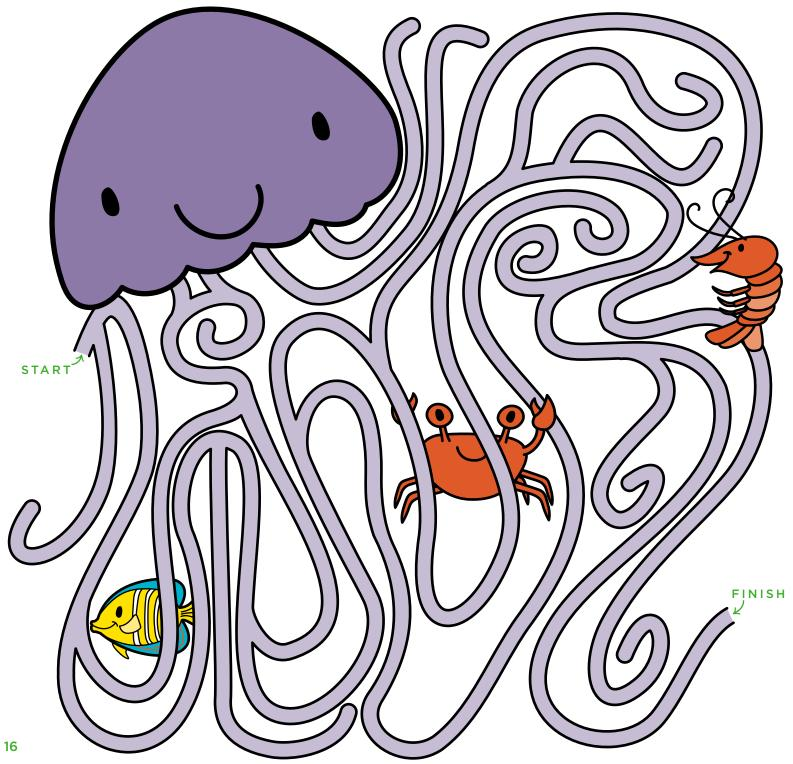
Don't drink any of the water from this experiment — yuck! But what you *do* drink can be good or bad for your oral health. It's great to have some water after you eat a meal or a snack. This will wash away food and help keep your mouth clean.

Be a-maze-d by jellyfish

Jellyfish are very unique. They have no bones. They swim by squirting water from their mouths. Also, jellyfish have been around since the earth had dinosaurs!

But as different as they are, they eat some of the same foods as you. Jellyfish like to eat fish, shrimp, and crab. The omega-3 oils and vitamin D in these foods can help your gums stay healthy.

Instead of arms and legs, jellyfish have long tendrils and stingers. Complete the maze so you don't get tangled up!



Spot that sea creature

Use this card match game to have fun with a friend and to test your memory. See how well you can remember these ocean animals and oral health tips.

- Cut out the cards and shuffle them
- TO SET UP THE GAME • Lay the cards with the picture

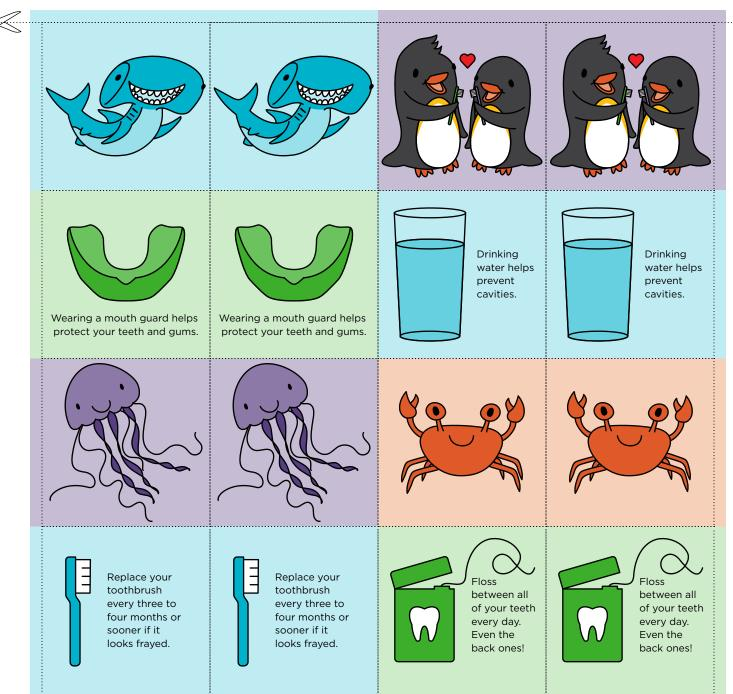
TO PLAY THE GAME


facing down

• Make four rows with four cards each

- 1 The youngest player goes first and turns over two cards.
- 2 The next player has their turn.

- A Turn them over one at a time.
- B If you get a match, you keep the cards.
- C If you do not get a match, put the cards back in the same spot, still facedown.
- 3 Take turns until all of the cards are gone. Whoever has the most cards is the winner! The game could also end in a tie.






✓ DELLA DENTAL. ▲ DELLA DENTAL.	✓ DELTA DENTAL. ✓ ALTAD ATTAD ✓	♥ DELTA DENTAL. ▲ DELTA DENTAL.	♥ DELTA DENTAL.
▼ DELLY DENLYL. ▲ DELLY DENLYL.	TITUT DENTAL.	고 DELIV DENIVI. 고 DELIX DENIXI.	✓ DELTA DENTAL*
🔿 DEFLV DEMLVF.	y defly demlyr,	🔿 DEFLV DEMLVF.	♥ DEFLV DEMLVF.
À DELTA DENTAL° ,700 DELLA DENTAL°	DELTA DENTAL [®]	A DELTA DENTAL [®]	▲ DELTA DENTAL° ▲ DELTA DENTAL°
A DELTA DENTAL®	A DELTA DENTAL	A DELTA DENTAL	A DELTA DENTAL

Exploring the deep, deep ocean

Life is a lot different in the water. And it gets even more surprising in the deepest parts of the ocean! It's kind of like playing explorer in your basement. You never know what you will find down there.

Here are three amazing friends that Finn has made during his underwater adventures.



Cameron the giant squid

Giant squids are huge! The largest giant squid ever found was almost 43 feet long and weighed nearly 2,000 pounds. Finn found Cameron deep underwater and was amazed by the sharp "teeth" on his arms and tentacles. At least you don't have those. If you did, you'd have to brush your elbow every morning and night.

Teddy the tardigrade (known as a "sea bear")

The ocean is home to animals big and small. Just like the bacteria in your mouth is too small to see, you need a microscope to see tiny sea bears like Teddy. He can survive in the deep ocean, at the top of mountains, and even in outer space.

These friends are all special and Finn was glad to meet them. Exploring the deep ocean was kind of like going to the dentist for the first time. He made new friends and learned a lot.

During your visit, the dental hygienist and your dentist will:



Examine and clean your mouth to help prevent cavities.



Take X-rays of your mouth to check for any issues.



Talk to you about taking good care of your smile.




Make a plan and help you fix problems, if there are any.

See? Not scary at all. (But it is probably best to stay away from the giant squid.)

Give your teeth the royal treatment

What do royal angelfish say about oral health?



Kick back and care for your smile

Relaxing activities — like this word search — are a good time to think about things. With this one, you can think about how to take care of your teeth! So, kick back, relax, and smile as you find the words below. Each word is related to something that is good for your oral health.

Carrots	Hydrate	Mouth guard
Dentist	Kiwi	Strawberries
Floss	Milk	Toothbrush
	Dentist	Dentist Kiwi

Circle each word you find. Look up, down, forward, and on the diagonal. Cross the words out on the list as you find them.

F	Т	Е	М	0	U	Т	Н	G	U	А	R	D	Е	Т	U	D	U	U	Т
G	С	J	S	G	Т	Μ	0	L	R	Т	А	D	U	Е	0	Т	Ζ	Q	S
L	Е	С	D	н	V	J	Н	F	Υ	В	R	А	С	Е	S	G	G	Н	W
А	S	Т	Х	н	K	U	V	W	W	С	Х	K	Е	R	W	А	Ζ	S	F
Q	Т	F	Т	G	В	А	G	D	D	А	R	Ι	V	М	Μ	Q	U	U	U
Q	R	А	Ι	С	В	R	J	D	U	н	н	W	V	Ι	0	G	В	R	L
А	А	Ζ	R	Ι	Х	K	Μ	Q	Ρ	В	С	Ι	Х	Y	U	S	Ρ	В	J
Ρ	W	Q	G	L	S	Ν	K	Е	U	S	А	В	Ζ	н	R	U	М	н	L
Ρ	В	D	М	В	М	G	V	F	0	н	R	Q	А	Ι	K	А	J	Т	Е
L	Е	Ν	Ι	R	F	Ζ	L	W	R	Y	R	Н	J	F	Μ	Т	Ι	0	Х
Е	R	А	L	U	М	L	G	Ρ	В	D	0	V	W	S	G	W	Е	0	Ν
S	R	L	К	S	Ρ	К	0	Ρ	С	R	Т	Х	S	Ρ	н	Ι	J	Т	0
F	Ι	G	Ν	н	0	F	J	S	L	А	S	Ι	D	Е	Ν	Т	Ι	S	Т
Ζ	Е	K	V	S	R	W	А	С	S	Т	Т	K	Ι	Е	S	С	Ν	0	L
D	S	А	V	D	L	Ρ	G	Х	Т	Е	G	Ι	L	н	М	J	н	Т	S

What's that smell? Give your pet a clean home.


Finn likes to have fun and explore, but when he comes home, he likes to have a clean room. And your pets do, too. That's because a dirty fish tank will be full of algae, a soft green growth. It could also have other bacteria that can harm your pet.

Fish have a sense of smell, just like you! So your pet will also appreciate a clean home.

Algae can cause a stink.

The algae in your fish tank are like the bad bacteria in your mouth. Over time, it will create a bad smell and it can make your pet sick!

If you don't take good care of your oral health by brushing, flossing, and drinking water often, you may have bad breath and cavities.



Here are a few tips for keeping your pet's home clean and your mouth healthy.



Get the right tools for the job.

You'll probably need a grown-up to help you. And you might need special tools, like a brush to scrub off the algae or rubber gloves to protect your hands. Your dentist uses special tools to take care of your teeth, too — like a mouth mirror and X-rays.









Don't miss a cleaning.

If you don't clean your pet's tank, the water can be unhealthy and start to smell. In the same way, you need to brush daily and visit your dentist regularly for cleanings. This helps keep your smile healthy and gets rid of bad breath.

TANK CLEANING





Brush the hard-to-reach places.

Clean the algae off rocks, plants, tiny treasure chests, and anything else that looks dirty. Just like when you brush and floss your teeth. You should brush the surface of every tooth, even the ones in the way back.

TANK CLEANING



MOUTH CLEANING





Keep everything up to date.

You will also need to replace your scrub brush when it is dirty or too worn down to clean the algae. And you don't want to use an old toothbrush, either! It's a good idea to get a new toothbrush every three to four months. You may need to ask a grown-up for one sooner if the toothbrush looks frayed.



MOUTH CLEANING



