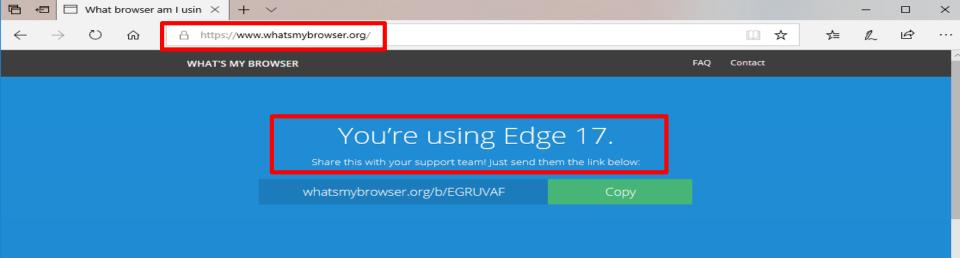
Download Google Chrome





Browser details

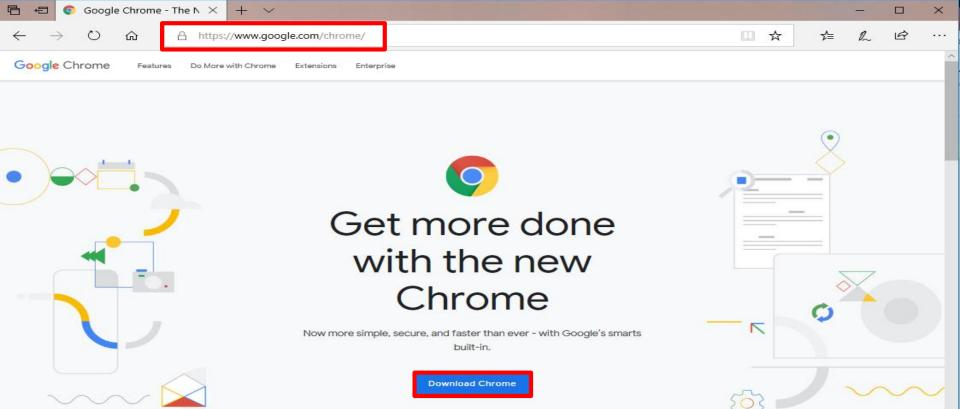
We've detected the following details about your browser. This information may help support teams troubleshoot issues you're experiencing with their website.

Get Google Chrome Chrome Safe Browsing will protect you from malicious sites. Google Chrome		
Operating system	Windows NT 10.0	
IP address	208.95.191.10	
Javascript enabled	Yes	
Cookies enabled	Yes	

Flash version

- 1. Check what browser you are using by going to the website: <u>https://www.whatsmybrowser.org/</u>
- 2. If the website tells you that you are using Google Chrome 63 or higher, you do not have to take any additional steps. For any other browser type, see next steps to get set up with a supported web browser

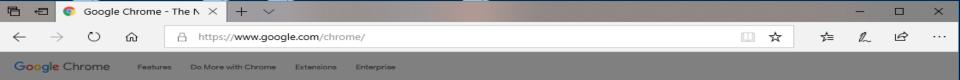
Not installed

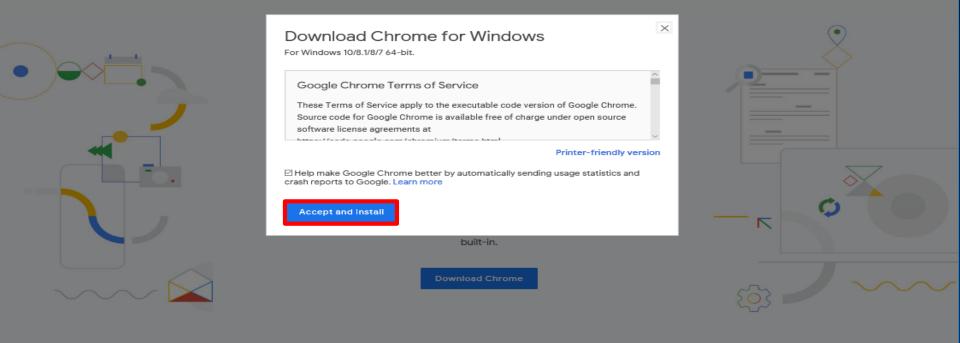


V

3. Go to the site: <u>https://www.google.com/chrome/</u>

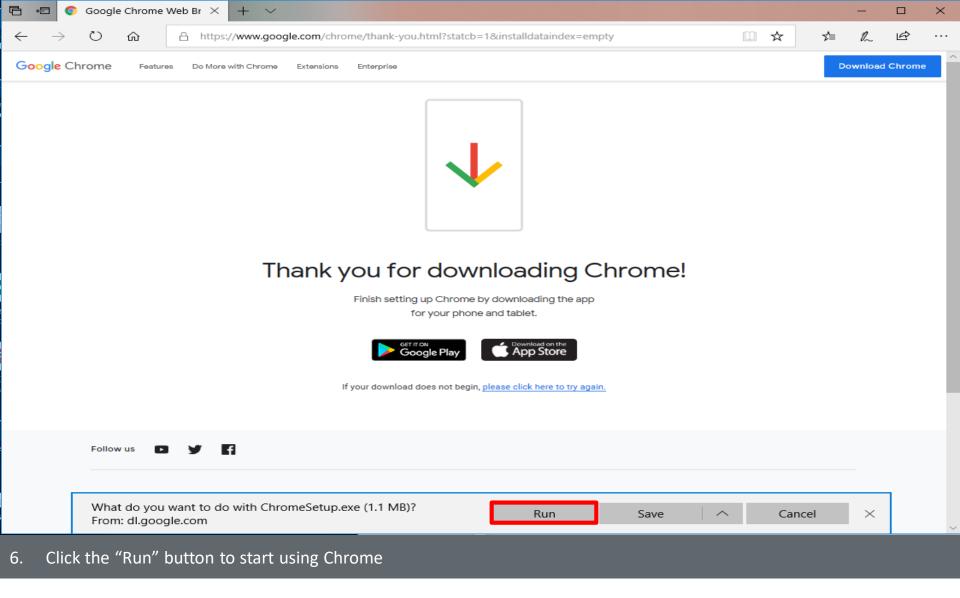
4. Click the blue "Download Chrome" button







5. Accept the pop-up to download Chrome for Windows







kdiff3 Notepad++



7 WinSCP


WinMergeU Outlook Webmail













For assistance please call the helpdesk at 517-347-5800

 \Box

11:18 AM 👷 👩 🖾 🚱 🚾 🚱 🚾 🛟 😽 🛄 🗖 🕸 🖉 8/6/2019

7. Chrome is added as a shortcut on your desktop

Create a Desktop Shortcut to the Dental Office Toolkit in Chrome



C

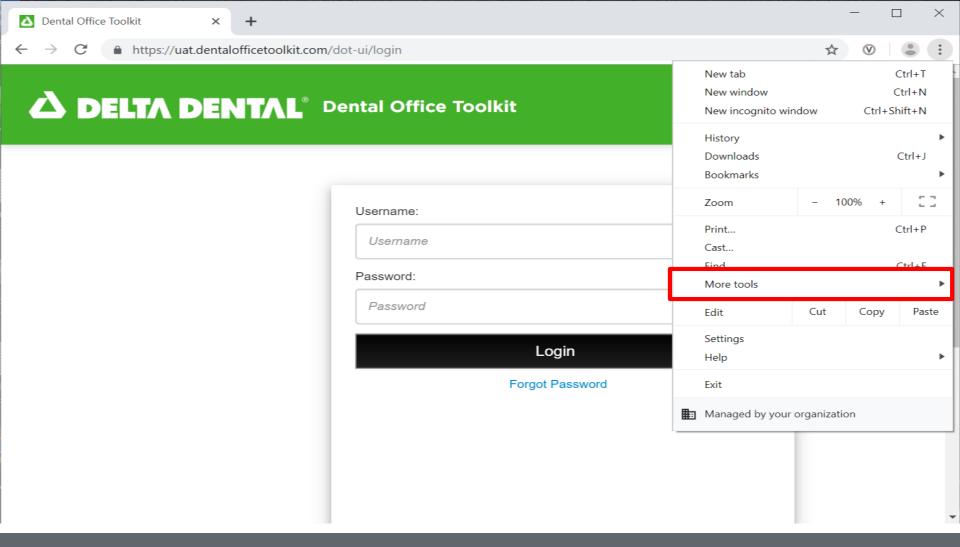
 \rightarrow

DELTA DENTAL[®] Dental Office Toolkit

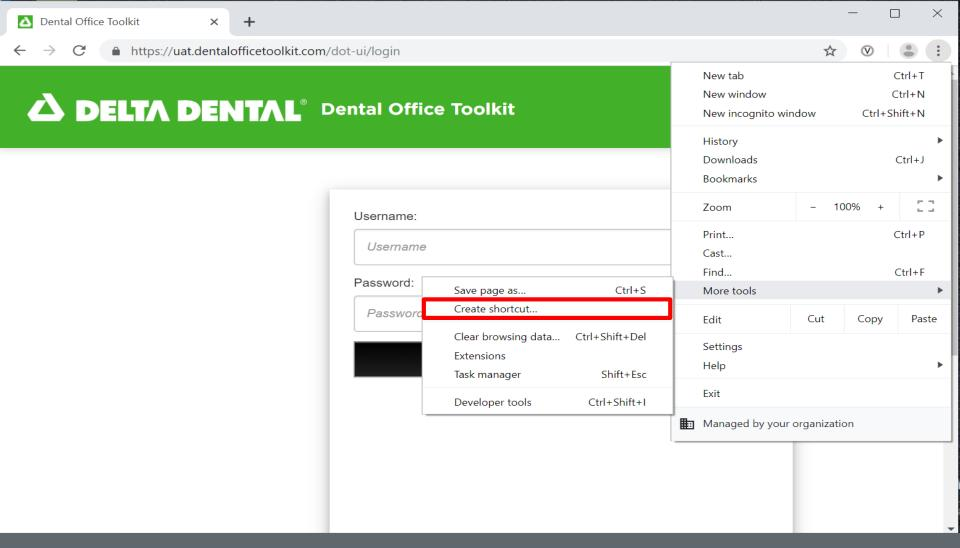
https://uat.dentalofficetoolkit.com/dot-ui/login

Username		
Password:		
Password		
	Login	
	Forgot Password	

- 1. Navigate to https://dentalofficetoolkit.com
- 2. Click the three-dot icon in the right-hand corner of the screen
 - Note: The three-dot icon may have an arrow or exclamation point in its place. Please click on whatever icon is present



3. Select the option "More Tools"



4. Select "Create Shortcut"

Dental Office Toolkit × +		- 🗆 ×
← → C https://uat.dentalofficetoolkit.com/dot-ui/login		☆ ⊗
← → C ▲ https://uat.dentalofficeto	Create shortcut?	
	Login Forgot Password	

5. Name your shortcut and click "Create"






kdiff3 Notepad++

Con the second



. WinSCP



















9:43 AM

You have created the shortcut! 6.

2

a T

PuTTY

(64-bit)